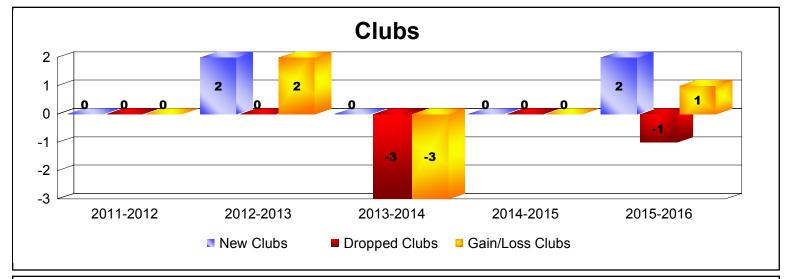
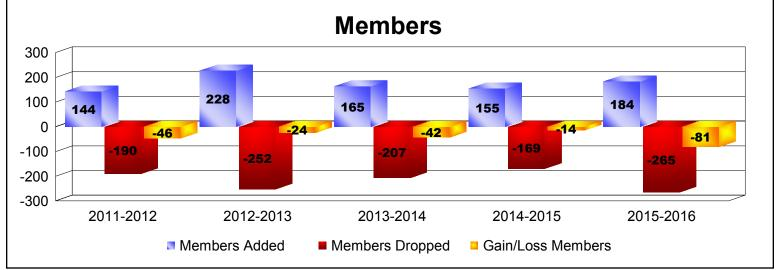
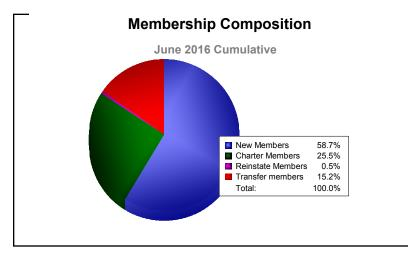
District 107 C

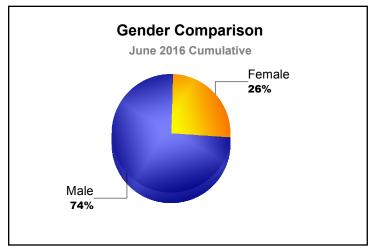
As of June 2016 Cumulative

Year	New Clubs	Dropped Clubs	Gain/ Loss Clubs	New Members	Charter Members	Reinstate Members	Transfer Members	Total Member Added	Total Members Dropped	Gain/ Loss Members
2011-2012	0	0	0	128	0	8	8	144	-190	-46
2012-2013	2	0	2	146	67	6	9	228	-252	-24
2013-2014	0	-3	-3	152	0	1	12	165	-207	-42
2014-2015	0	0	0	145	0	2	8	155	-169	-14
2015-2016	2	-1	1	108	47	1	28	184	-265	-81
Average	1	-1	0	136	23	4	13	175	-217	-41









MBR0065 Page 1 of 1 9/15/2016 10:42:27AM